TK Harrison

"Harry Loves Alice"

2019 Block of the Month Quilt An Original Quilt Design by TK Harrison, Owner of BOMquilts.com Brought to you by BOMquilts.com & Abbi May's Quilt Shop

BOMquilts.com





"Harry Loves Alice" is a block of the month quilt featuring the Amanda Herring for Penny Rose Fabrics / Riley Blake <u>www.BOMquilts.com</u>

Finished quilt = 59" Square Finished Blocks for Quilt = 14" Square | Unfinished Blocks for Quilt = 14 1/2" Square

Purchase the Quilt Kit from www.AbbiMays.com

All seams a scant 1/4" | Press in the direction of the arrows Read ALL Instructions Before Beginning

Block #6 - Old Maid's Puzzle

	Fabric Color	Cuts
	Tiny Rose Cream/Red	Cut FOUR (4) 4" squares
	Tiny Rose Cream/Red	Cut THREE (3) 4 1/2" squares. On the back side of each square draw a diagonal line, corner-to-corner, ONE (1) time. These will be paired with the Tiny Rose Blue 4 1/2" squares to create TWO (2) half-square triangles.
	Tiny Rose Cream/Red	Cut TWO (2) 4 1/2" squares. Then cut the squares diagonally, corner-to- corner, ONE (1) time. You will end up with TWO (2) triangles per square.
Old Maid's Puzzle Quilt Block	Tiny Rose Blue	Cut ONE (1) 4 1/2" square. This will be paired with ONE (1) of the Tiny Rose Cream/Red 4 1/2" squares to create TWO (2) half-square triangles.
	Ticking Blue	Cut TWO (2) 4 1/2" squares. These will be paired with the remaining Tiny Rose Cream/Red 4 1/2" squares to create FOUR (4) half-square triangles.
	Stitchery Navy	Cut ONE (1) 8" square. Then cut the square diagonally, corner to corner, ONE (1) time.

<u>Quilt Note</u>: You may have to piece your Tiny Rose Navy squares and your Tiny Rose Cream/Red, if you find you have run out of enough fabric to make the full squares as-is.

This pattern has been tested, to the best of our ability. If your block does not come out the size shown, please try adjusting your needle position to the appropriate position (left or right) and see if you get the correct block size. © 2019 BOMQuilts.com - All Rights Reserved For Personal Use ONLY

TK Harrison

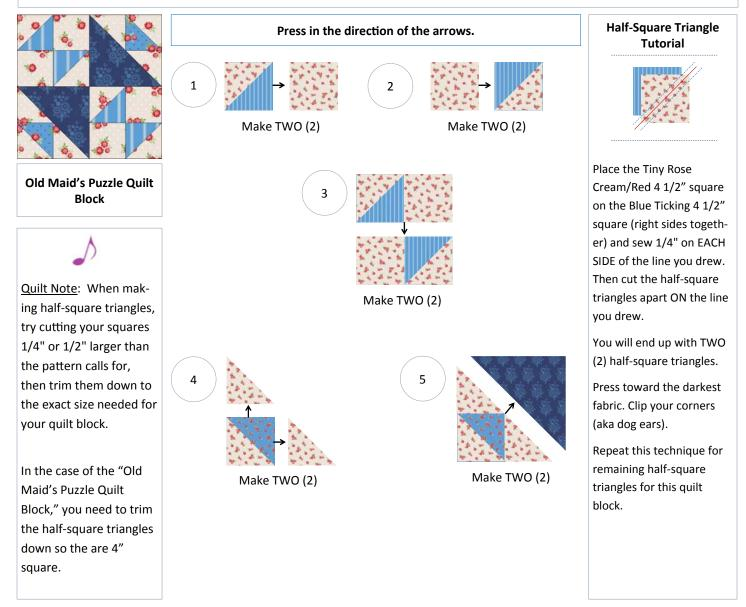
"Harry Loves Alice"

2019 Block of the Month Quilt An Original Quilt Design by TK Harrison, Owner of BOMquilts.com Brought to you by BOMquilts.com & Abbi May's Quilt Shop

BOMquilts.com



Block #6 - Old Maid's Puzzle (continued)



This pattern has been tested, to the best of our ability. If your block does not come out the size shown, please try adjusting your needle position to the appropriate position (left or right) and see if you get the correct block size. © 2019 BOMQuilts.com - All Rights Reserved For Personal Use ONLY

TK Harrison

"Harry Loves Alice"

2019 Block of the Month Quilt An Original Quilt Design by TK Harrison, Owner of BOMquilts.com Brought to you by BOMquilts.com & Abbi May's Quilt Shop


BOMquilts.com




Block #6 - Old Maid's Puzzle (continued)



Old Maid's Puzzle Quilt Block Press in the direction of the arrows.







This pattern has been tested, to the best of our ability. If your block does not come out the size shown, please try adjusting your needle position to the appropriate position (left or right) and see if you get the correct block size. © 2019 BOMQuilts.com - All Rights Reserved For Personal Use <u>ONLY</u>