TK Harrison









"Hometown Heroes"

2024 Block of the Month Quilt An Original Quilt Design by TK Harrison-Owner of BOMquilts.com Brought to you by BOMquilts.com & Maywood Studio

BOMquilts.com



Block #10-Precision Quilt Block



"Hometown Heroes" is a traditionally pieced block of the month (BOM) quilt using the Kimberbell Basics "Tiny Dots" fabrics designed by Kimberbell from Maywood Studio!


This quilt meets the requirements as a Quilts of Valor (QOV) Quilt! Make it for yourself or for a well deserving Veteran!

BOMquilts.com

Finished quilt = 63" x 80 1/2" Finished Blocks for Quilt = 15" Square Unfinished Blocks for Quilt = 15 1/2" Square

MaywoodStudio.com

All seams a scant 1/4" Press in the direction of the arrows **Read ALL Instructions Before Beginning**













"Hometown Heroes"

2024 Block of the Month Quilt
An Original Quilt Design by TK Harrison-Owner of BOMquilts.com
Brought to you by BOMquilts.com & Maywood Studio

BOMquilts.com



Block #10-Precision Quilt Block-Cutting Instructions

Fabric Color	Cut #1	Cut #2 (if applicable)
Red Dot	Cut TEN (10) 4 1/4" squares	Then cut the squares diagonally, corner-to-corner, ONE (1) time. Will yield TWO (2) triangles per square.
Blue Dot	Cut ONE (1) 3 1/2" square	N/A
Blue Dot	Cut SIX (6) 4 1/4" squares	Then cut the squares diagonally, corner-to-corner, ONE (1) time. Will yield TWO (2) triangles per square.
White Dot	Cut TWO (2) 4 1/4" squares	Then cut the squares diagonally, corner-to-corner, TWO (2) times. Will yield FOUR (4) triangles per square.
White Dot	Cut ONE (1) 4 1/2" square	Then cut the squares diagonally, corner-to-corner, TWO (2) times. Will yield FOUR (4) triangles per square.
White Dot	Cut TWO (2) 4 7/8" squares	Then cut the squares diagonally, corner-to-corner, ONE (1) time. Will yield TWO (2) triangles per square.
White Dot	Cut TWO (2) 6 3/4" squares	Then cut the squares diagonally, corner-to-corner, TWO (2) times. Will yield FOUR (4) triangles per square.
White Dot	Cut TWO (2) 7 3/8" squares	Then cut the squares diagonally, corner-to-corner, ONE (1) time. Will yield TWO (2) triangles per square.

Please refer to our "Tutorials" page for assistance with any/all of the Half-Square Triangles, the Four-Patch & the Flying Geese components of this "Autumn Maze Quilt Block."

TK Harrison









"Hometown Heroes"

2024 Block of the Month Quilt An Original Quilt Design by TK Harrison-Owner of BOMquilts.com Brought to you by BOMquilts.com & Maywood Studio

BOMquilts.com



Block #10-Precision Quilt Block-Sewing Instructions





Make ONE (1) Square in a Square Trim to 3" sq.



Make ONE (1) more Square in a Square Trim to 5 1/2" sq.





Make FOUR (4) Half-**Square Triangles** Trim to 3" sq.



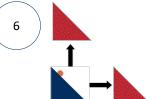


Make FOUR (4) Flying Geese of each fabric color Trim to 3" x 5 1/2"

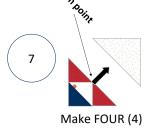




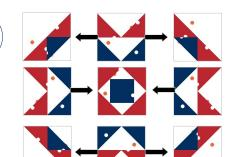
Make FOUR (4) Trim to 5 1/2" sq.



Make FOUR (4)



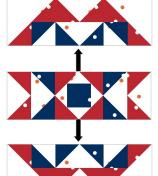
Trim to 5 1/2" sq.



Make ONE (1) Trim all

components to 5 1/2" sq.





Make ONE (1) Unfinished Size = 15 1/2" sq.

Stay Tuned for Block #11 - Flying T Quilt Block to be Revealed on October 20, 2024!

This pattern has been tested, to the best of our ability. If your block does not come out the size shown, please try adjusting your needle position to the appropriate position (left or right) to see if you get the correct block size.

Page 3

© 2024 BOMQuilts.com - All Rights Reserved For Personal Use ONLY